NAOS 6636

66" x 36" x 25" (FREESTANDING)

The name Balneo evokes the art of bathing. For BainUltra, a bath is an important ritual, part of a lifestyle that encourages you to slow down and take time for yourself.



DESCRIPTION		тми	TUB	
	Flat deck	BBNLOFN0T-XX	BBNLOFN0N-XX	
	Rolled deck	BBNLOFP0T-XX	BBNLOFP0N-XX	

THERMOMASSEUR (TMU) Hydro-thermo massage • Air jet system	\$
Jets	38
1 heated backrest	Included
MiaMulti® Control*	Included
Geysair®	Included
AromaCloud® BAROMAC	\$
Illuzio Chromatherapy BCHRO6	\$
2 nd heated backrest (WTS-1 zone) BSHB	\$

TUB Soaker	\$
AromaCloud® BAROMAC	\$
Illuzio Chromatherapy BCHRO6	\$
WarmTouchShell® BWTS	\$
DOT control	Included with therapy
2 nd WarmTouchShell® BWTS2	\$

FEATURES				
Installation type	Installation type		Freestandi	
No. of bathers	* *	Imp. gallo	ns	40
US gallons	48			
STANDARD COLOR				
White 01 Biscuit 02				Included

OPTIONS (UPCHARGE APPLICABLE)				
COLOR				
Gray 05	\$			
FOR AIR SUPPLY ONLY				
Decorative pipe (1 1/2" x 6")	\$			
Decorative pipe (1 1/2" x 24")	\$			
Pipe concealer (3" x 5 1/4")	\$			
Elbow (45°)	\$			
Elbow (90°)	\$			
WASTE & OVERFLOW D13 (exposed) BOVERD13-XX				
Chrome 07	\$			
Brushed Nickel 09, Polished Nickel 10, Oil-rubbed Bronze 11 Unplated 00	\$			

* For TMU, control must be wall-mounted. Faucets must be freestanding or wall-mounted.

Don't forget to indicate flat or rolled deck.

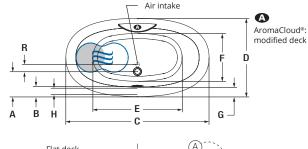
TOTAL PRICE

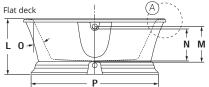


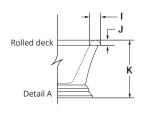


NAOS 6636 (FREESTANDING)

INSTALLATION Available with flat or rolled deck.









LETTER	DESCRIPTION	MEASURE
Α	Outside edge to center waste	11 1/2"
В	Outside edge to overflow	4"
С	Total length	66"
D	Total width	36"
E	Bathing well length	42 3/8"
F	Bathing well width	22 1/4"
G	Deck width	4 1/4"
Н	Flat surface width	3"
I	Rolled deck width	4 3/4"
J	Height from bottom of lip to top deck	2 1/2"
K	Height from bottom of TUB to top deck	26 3/4"
L	Height from bottom of TUB to top deck	25 3/4"
М	Height from waste to center of overflow	16 5/8"
N	Maximum water level	14 7/8"
0	Slope of backrest	25°
P	Base length	59 1/8"
Q	Base width	32 1/4"
R	Distance from center air intake to center waste	3 1/4"

⚠ AromaCloud® position

Indicates heated backrest (TMU)

 Indicates WarmTouchShell® position (TUB)

> 265 lbs 550 W

ECIFICATIONS		
Should be 70% of water capacity of TUB or greater.	Approx. shipping weight	
Access to the numn must be at least 18" x 22" Standard connection is 20 A 120 V 60 hz	Turbine power	
dedicated line with a Ground-Fault Circuit Interrupter (GFCI). For any additional option,	Air heater	
	WARRANTY	
There is a height difference for the rolled deck (see drawing Detail A). Faucets must be freestanding or wall-mounted. The turbine must be remotely installed. TMU: Control must be wall-mounted. TUB: DOT controls are located on either sides of the AromaCloud*.	Controls-LED-Geysair*	
	Bath & turbine*	
	* Some restrictions apply www	
	Access to the pump must be at least 18" x 22". Standard connection is 20 A. 120 V, 60 hz, dedicated line with a Ground-Fault Circuit Interrupter (GFCI). For any additional option, a second line is needed 15 A. 120 V, 60 hz, dedicated line with a GFCI. Air vent necessary: 2" x 4" minimum. - There is a height difference for the rolled deck (see drawing Detail A) Faucets must be freestanding or wall-mounted The turbine must be remotely installed TMU: Control must be wall-mounted.	

Air heater	600 W
WARRANTY	
Controls-LED-Geysair*	5 years
Bath & turbine*	20 years
Some restrictions apply www.bain	ultra.com/warrantv





The specifications shown indicate the outer edge dimension and the inside bathing capacity dimension measured at air jets' height. The manufacturer accepts a 1/4" [0.64 cm] variance. There are variations on each product and specifications are subject to change as we improve upon our product as required. The dimensions needed for site preparation and structure building will differ. BainUltra® assumes no responsibility for preparatory work done prior to the product being on site.